



SOLAR DRYING SOLUTIONS

FOR CACAO AND COFFEE SMALLHOLDER FARMERS IN TABANAN, BALI



TABLE OF CONTENTS

• About the report	3
• Executive summary	4
Commodity overview	6
• Experiment design	8
 Methodology 	9
 Solar drying solution 	12
• Cacao	14
Coffee	21
 Next steps 	29




ABOUT THE REPORT

Kopernik, with support from the Climate and Land Use Alliance (CLUA), together with smallholder farmers, conducted an experiment to find efficient methods to dry cacao and coffee beans in Tabanan, Bali. The report outlines the experiment process, and presents the findings from the use of a solar dryer to dry the two commodities. Recommended next steps are provided, which focus on increasing farmer capacity during the post-harvest process.

As a key component of the post-harvest process for cacao and coffee, drying is difficult for farmers, with unpredictable weather patterns presenting a particular challenge. This issue requires attention and is critical to address, as it affects farmer incomes if the drying process is unsuccessful, farmers will be unable to sell their product. As part of this initiative, we conducted an experiment to identify an effective drying solution by developing a low-cost solar dryer to help farmers to dry their commodities.

The results of the experiment can provide a useful reference for those who are active in the cacao and coffee sector, as well as development actors supporting smallholder cacao and coffee farmers.



EXECUTIVE SUMMARY

Smallholders in Tabanan face difficulties in drying cacao and coffee beans due to unpredictable weather patterns. A simple low-cost technology is required to protect the beans from rain and other contaminants. We conducted an experiment with a solar dryer, using the following process:

 Design of the solar dryer. Use of locally available materials to develop the dryer. Build the dryer together with farmers. Two methods of drying: Solar dryer Beans are placed inside the dryer. Floor drying Beans are placed on a tarpaulin and dried on the ground. This is the typically used method by farmers. Collect data on dryer protected the beans from rain, and reduced farmers' active work time. NEXT STEPS The dissemination event resulted in interest from the local government to replicate the technology with funding from the village fund mechanism (dana desa). Kopernik will continue to provide support by providing guidance on the construction and use of the dryer. 	TECHNOLOG		DRYING	DATA COLLECTION	DISSEMINATION
NEXT STEPS The dissemination event resulted in interest from the local government to replicate the technology with funding from the village fund mechanism (dana desa). Kopernik will continue Sanda village, Tabanan, Bali	 Use of locally av materials to dev Build the dryer t 	vailable velop the dryer.	 Solar dryer Beans are placed inside the dryer. Floor drying Beans are placed on a tarpaulin and dried on the ground. This is the typically 	performance, effectivenessand efficiency.Measure the quality of the	event to share findings and lessons from the experiment with farmers, local government officials and
NEXT STEPS The dissemination event resulted in interest from the local government to replicate the technology with funding from the village fund mechanism (dana desa). Kopernik will continue Bali	RESULT	The solar dryer p	protected the beans from rain, and r	educed farmers' active work time.	PROJECT LOCATION:
	NEXT STEPS	The dissemination	U		
		•••	. .	PERIOD:	
Aug – Oct 2020				Aug – Oct 2020	





COMMODITY OVERVIEW

This experiment focused on cacao and coffee, which are two of the top commodities produced in tabanan.

CACAO



Yield	833 tons			
Land	4,532 ha			
Smallholder farmers	23,375 farmers			
Varieties	Sulawesi 1, Sulawesi 2 & Local/Lindak			

COFFEE

Yield	228 tons
Land	9,585 ha
Smallholder farmers	17,387 farmers
Varieties	Robusta

Indonesia is one of the world's top cacao producers, and in 2019 the country exported 380,829 tons of cacao (Bureau of Statistics, 2019). Smallholder farmers are critical to the steady production of the commodity, and own and manage 99.3% of cacao plantations in the country.

Bali has 55,903 cacao farmers placing the province amongst the top 20 producers in Indonesia. Tabanan regency, considered to be Bali's center for agricultural produce, has 4,532 ha of cacao plantations, owned by smallholder farmers.

Coffee is one of Indonesia's largest export commodities. In 2019, Indonesia exported 279,961 tons of coffee with an economic value of US\$815 million (Bureau of Statistics, 2019), and 96.6% of coffee plantations are owned by smallholder farmers.

Bali is the tenth largest coffee producing region in Indonesia and has 71,857 coffee smallholder farmers. Tabanan regency, which is the largest coffee producing area in the province has approximately 9,585 ha of coffee plantations.



COMMODITY OVERVIEW

Farmers' current practice of drying the beans openly on the ground puts the commodity at risk of spoilage due to rain and other contaminants. We introduced a solar dryer to enable farmers to dry beans efficiently whilst protecting their beans.

PROBLEM

- The current drying method exposes beans to rain and other contamination.
- Significant time and effort is required to administer the open floor drying process.
- No fermentation of cacao beans being conducted prior to drying.
- Beans are often not dried and sold wet, at a lower price.



SOLUTION

- A solar dryer that enables efficient drying, and protects beans from rain and other contaminants.
- A set of fermentation boxes for cacao.



EXPERIMENT

- Build the solar dryer together with farmers.
- Ferment cacao beans using fermentation boxes.
- Dry beans in the solar dryer.
- Compare bean quality of those dried in the solar dryer, with beans dried using open floor drying.





EXPERIMENT DESIGN

Together with the farmers, we sorted and fermented cacao beans before placing them in the solar dryer to reach the moisture level required by the market of 7.5%. For coffee beans, no fermentation was required and the beans were directly placed in the solar dryer until they reached a moisture level of 12.5%.





Beans are sorted to make sure all beans that don't meet market requirements are removed.





Cacao beans are placed in a set of three-tiered wooden boxes and fermented for up to six days, until till they reach a temperature of 44-48°C.



DRYING

Beans are dried in the solar dryer to reduce moisture content required by the market; 7.5% for cacao and 12.5% for coffee.





Dried beans are ready to be sold.



METHODOLOGY

9

Our hypothesis was that the solar dryer will dry the beans effectively and protect them from rain and other contaminants. We tested this hypothesis by comparing the beans dried in the solar dryer, with beans dried using the open floor drying method.

	TREATMENT GROUP	CONTROL GROUP	INDICATORS MEASURED
	Solar Dryer	Floor Drying	
FERMENTED • Total weight of wet cacao: 200kg	Cacao: • Beans are fermented for 6 days (44-48°C). • Fermented beans are placed in the solar dryer.	 Cacao: Beans are fermented for 6 days (to reach 44-48°C). Fermented beans are placed on a tarpaulin on the ground. 	Dryer performance Time to dry Total number of days taken to reduce bean moisture content (cacao 7.5%; coffee 12.5%).
Total weight of wet coffee cherries: 80kg	Coffee – honey process*: • Honey processed beans are placed in the solar dryer.	- Coffee – honey process: • Not applicable for honey processed beans.	Effort required by farmers Total number of hours spent per day for farmers to administer the drying process
NON FERMENTED • Total weight of	Cacao: Sorted beans are placed in the solar dryer. 	Cacao: • Sorted beans are placed on a tarpaulin on the ground.	Daily indoor/outdoor temperature and humidity during the drying process.
 wet cacao: 200kg Total weight of wet coffee cherries: 600kg 	Coffee – natural process: • Coffee cherries are placed in the solar dryer.	TOOKg	Bean quality Quality assessment Variables include moisture level, color, mold, slaty and bean count.

*Honey process refers to red beans that are first sorted using a water floating method and then opened with a hulling machine before being placed in the solar dryer. They are not 'technically' fermented.

METHODOLOGY

Upon completion of the drying process, we randomized the beans from each group for sampling purposes. Bean samples from each group were sent to experts, middlemen and artisan buyers to assess the quality of the beans.



TREATMENT GROUP

Solar Dryer The beans are placed on numbered racks inside the solar dryer.

Randomized sampling



The pieces of paper with numbers are placed into a hat, and five numbers are selected from the hat to obtain the five samples that will be selected. The numbers selected reflect the rack/section numbers which will be used for quality testing.



CONTROL GROUP

Floor Drying Beans are placed on a tarpaulin divided into 16 numbered sections. GANDONISATION CACAD NF-OREN 5,9,3,14,12 NF-5D 16,9,4,2,7 F-OREN 9,76,3,14,8 F-5D 1,12,2,11,14

The number of each

of paper.

rack/section are written

down on individual pieces





The randomly selected samples from each group are taken to experts and buyers for quality testing.





SOLAR DRYING SOLUTION

The solar dryer was designed with several innovative features to enable effective and efficient drying of the cacao and coffee beans.



Gravel was used for the base of the dryer to retain heat.



Two exhaust fans were installed for maintaining good air circulation.



Plastic netting was used for the body of the drying racks to avoid rust.









SOLAR DRYING SOLUTION

Farmers can build the low-cost solar dryer using locally available materials.



- Capacity: ± 300 kg
- Energy source: Heat from the sun
- Air circulation: Exhaust fans, ventilation holes on the lower and upper sections of the solar dryer

Materials

ITEM	SIZE	TOTAL
Polycarbonate	11.8 m x 2.1 m x 5 mm	2 rolls
	5 cm x 10 cm x 400 cm	3 units
Wood or light stool	5 cm x 5 cm x 400 cm	20 units
Wood or light steel	3 cm x 5 cm x 400 cm	17 units
	2 cm x 5 cm x 400 cm	32 units
Wood or light steel	2 cm x 3 cm x 400 cm	94 units
Netting	100 m	1 roll
Iron plate	240 cm x 120 cm x 1.5 cm	3 units
Sand	1 m ³	1 m ³
Cement	50 kg	5 sacks
Gravel	1 m ³	2 m ³
Silicon Glue	300 ml	3 tubes
Exhaust fan	12 cm x 12 cm – 1.6 VA	2 units

Total cost : ± IDR 17.000.000

EXPERIMENT RESULTS CACAO



According to good agricultural practice guidelines, the post-harvest steps for cacao include sorting of beans, fermentation, and drying.

SORTING

- After harvesting, the cacao pods are cut laterally to extract the wet beans.
- High quality wet beans are characterized by the absence of insects or presence of sprouts.
- The sorting process is conducted at this stage by separating any defect beans and placental stalks.



FERMENTATION

- Wet cacao beans are placed inside a three-tiered fermentation box to develop fragrance and flavor.
- The fermentation process is conducted for six days; two days in the upper box, they are then moved to the middle box for two days, and finally the beans are moved to the bottom box for a further two days. The beans are then moved to the solar dryer.

DRYING

- The drying process reduces the moisture content of the beans. The required moisture content for cacao beans is between 5% 7.5%.
- The drying time in the solar dryer typically takes between 4 – 7 days, depending on the weather condition and amount of beans placed on the drying racks.



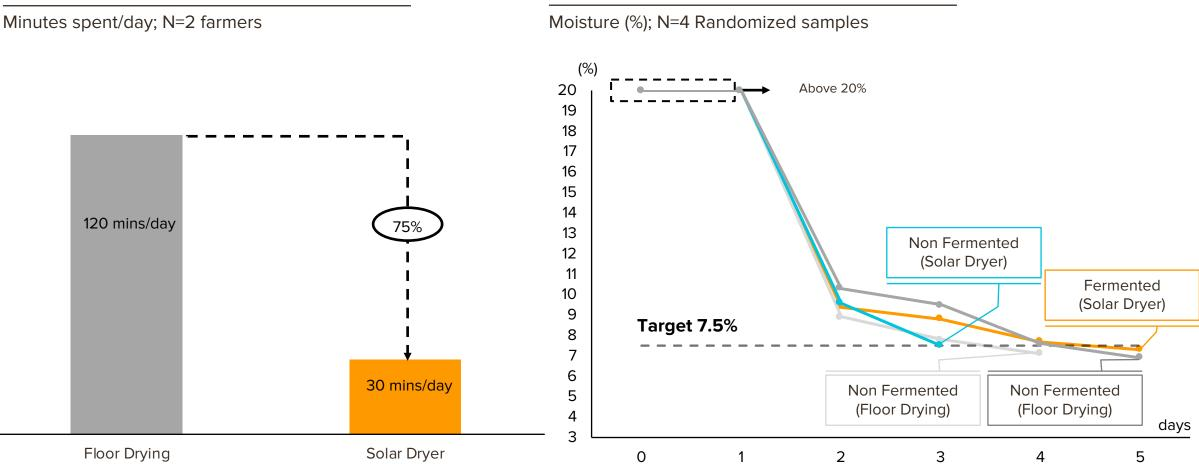




The results of the experiment showed that the solar dryer reduced the time and effort required by farmers during the drying process by 75%. The beans in the solar dryer took three to five days to reach a moisture level of 7.5% or below.

Time to dry

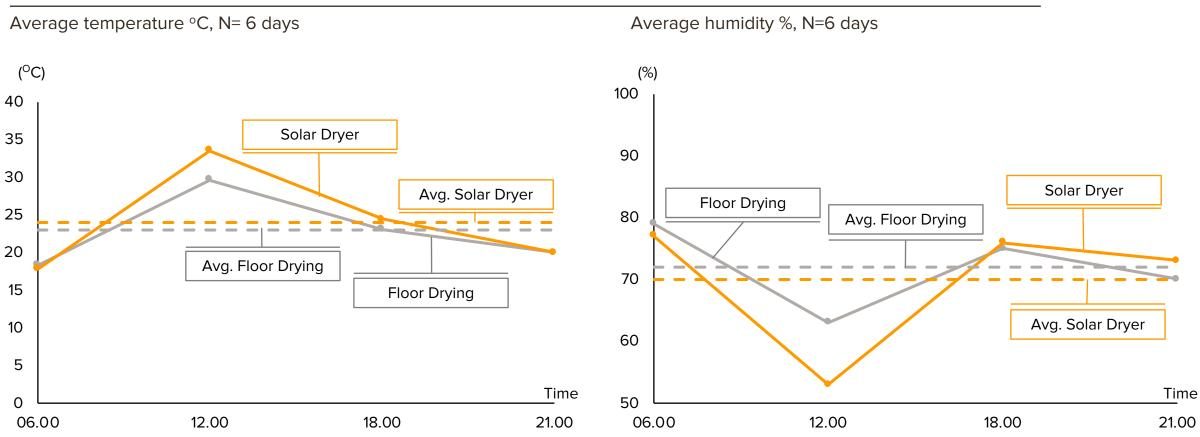
Effort by farmers





The solar dryer was able to reach higher temperatures and reduce humidity during the day.

Drying performance





The results of the analysis conducted on the bean samples by experts, premium buyers and middlemen indicate that solar dried fermented beans are preffered and have a higher price in the market.

	TREATMENT GROUP					CONTROL GROUP								
	Solar dryer						Floor drying							
	F	ermented	k	Non	Fermen	ted		F	ermented	I	Non Fermented			nted
	Expert	Premium buyer	Middle- men	Expert	Premium buyer	Middle- men		Expert	Premium buyer	Middle- men	Exp	ert	remium buyer	Middle- men
Moisture (%) Max. 7.5%	7.3	7.2	7.5	7.5	(0	7.5		7.1	7.3	7.6	6.	9	(0	7.5
Color	Brown	Brown	Brown	Brown	beans	Purple		Brown	Brown	Brown	Bro	wn	beans	Purple
Mold (%)	0	0	0	0	ented	0		0	0	0	0)	ented	0
Slaty (%)	0	0	0	0	Ĕ	0		0	0	0	0	-ferm	ı-ferm	0
Insects (%)	0	0	0	0	ot nor	0		0	0	0	0)	ot non	0
Grade	В	В	В	В	accept no	Α		A	A	A	(<u> </u>	accel	Α
Smell/Scent		Hone	-	-	s not (- Honey & citrus -		-	s not		-	
Price/kg (IDR)	~48.000	y	~34.000	~25.000	Doe	~30.000)	< 48.00	- 00	~34.00	0 ~25	5.00C	Doe	~30.000
				• Bean count based on the size of bea		ean	Acceptable abnormal beans		beans	Color of bean		bean in	dicator	
	The grade relates to the quality of cacao trees (eg. how well the trees are		Grade		eans/100g		Bean cor	ndition M	ax.		Color		Remarks	
			AA		< 85		Mold		4%		Black		Very bad	
			A		5 - 100		Purple		3%		Purple		Bad	
		are of, pes		В		1 - 110		Insects		1%		Partly Bro	wn	Good
18	the pos	t-harvest p	rocess).	С		>110		Slaty		2%		Brown		Very Good

Summary of the key factors: among the four experimentation groups, solar dried fermented beans showed good results where it required less effort by farmers during the drying process and can be sold at a higher price.

		Time to dry	Effort	Moisture content	Price	
Solar Dryer	Fermented	√√	<i>\\\</i>	√√	~~~	10
(Treatment Group)	Non fermented	$\sqrt{\sqrt{\sqrt{1}}}$	$\sqrt{\sqrt{2}}$	$\checkmark\checkmark$	\checkmark	9
Floor Drying	Fermented	$\sqrt{}$	\checkmark	$\checkmark\checkmark$	$\sqrt{\sqrt{2}}$	9
(Control Group)	Non Fermented	$\sqrt{}$	\checkmark	$\checkmark\checkmark$	\checkmark	6
					\checkmark	= Poor

✓ = Poor√√ = Moderate

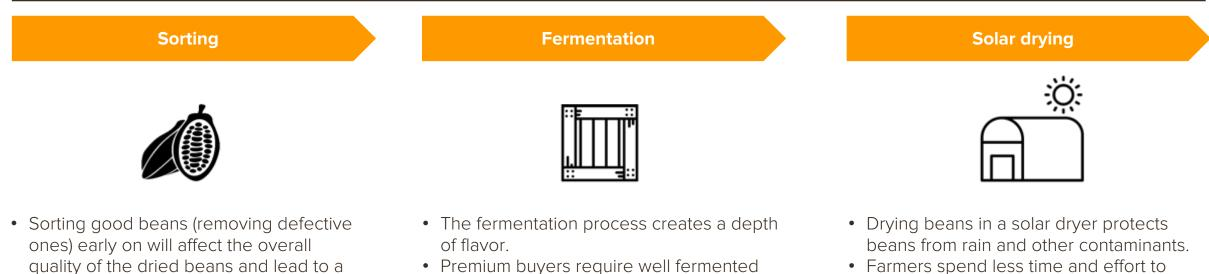
√√√ = Good



higher price.

Based on the experiment results, we recommend that farmers sort, ferment, and dry the beans in a solar dryer to meet the requirments of premium buyers which can result in a higher selling price.

Post harvest processing



dried beans to produce high-quality cacao

• A proper fermentation process is best done in a wooden box covered with banana

products.

leaves.

 Farmers spend less time and effort administer drying process.



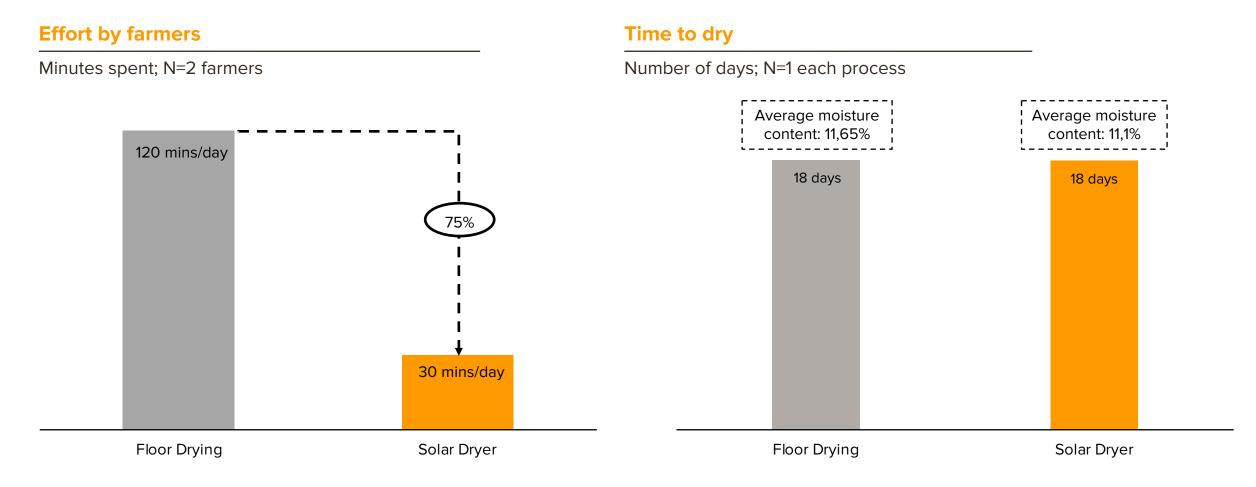
EXPERIMENT RESULTS COFFEE

B



COFFEE – NATURAL PROCESS

The number of days to reach the required moisture level of 12.5% was the same for the solar dryer and open floor drying methods. However, the solar dryer reduced the time and effort required by farmers during the drying process by 75%.

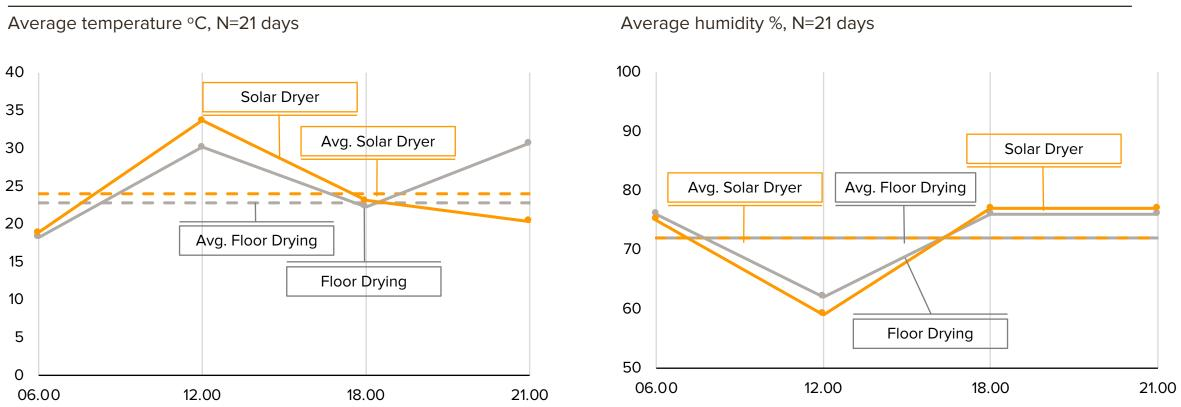




COFFEE – NATURAL PROCESS

There was no significant difference in the drying performance between the solar dryer and open floor drying methods for the natural process coffee beans. This was due to frequent rain and limited sun exposure at the time of the experiment.

Drying performance





COFFEE – HONEY PROCESS

Honey process beans are highly desired by premium coffee buyers and have a higher value in the market. We conducted an additional experiment using the honey process combined with the solar dryer. The beans reached the required moisture level within 8 days (compared to 21 days for the natural process).





De-pulping




• Opening of the coffee cherry skin using a pulping machine prior to drying.

Solar drying



- The beans are dried with the mucilage layer still intact.
- During the drying process, the mucilage layer will absorb the air moisture that will make the beans sticky resembling the texture of honey.



• The dried beans were assessed by three different buyers; Conventional buyer, premium buyer, and middlemen.



COFFEE

The results of analysis of bean samples sent to various buyers show that honey processed beans are preffered and priced higher in the market among conventional and premium buyers. The premium buyer considered the honey processed beans to be 'fine robusta' – a highly valued and sought-after quality of coffee.

	TREATM		OUP		CONTR	OL GRO	UP	Γ			
	So	Solar dryer Natural Process		Floor drying			Solar drye			/er	
	Natu			Natural Process				Honey Process			
	Conventional buyer	Premium buyer	Middle- men		Conventional buyer	Premium buyer	Middle- men		Conventiona buyer	l Premium buyer	Middle- men
Moisture (%) Mgx 12.5%	-	-	20		-	-	17.5		10.3	10.3	18
Grade	93	79.75	-		92	80.1	-		93	83	-
Defects (%)	7	10	7		8	10	0		7	0	4
Price/kg (IDR)	~25.000	~28.000	~19.500		~25.000	~28.000	~30.000		~28.000	~35.000	~20.000

Grade levels	s of premium buyer apply	ing cupping and	tasting process.				r and middleman grade efect count and moistur
Indicator for	cupping	 Tasting scale 		• Bean grade		• Bean grade	9
Indicator	Scale	Indicator	Scale	Indicator	Scale	Grade	Total beans/100g
Fragrance	Dry/Break (6-10)	Bitter/Sweet	Low Bitter/Hi Sweet (6-10)		50 (average)	Good	91-100
Flavor	6-10	Mouthfeel	Rough/Smooth (6-10)		60 (good)	Moderate	81 - 90
Aftertaste	Brackish/Savory (6-10)	Uniform Cups	Comparing 5 cups	Overall bean quality	70 (very good)	Poor	< 80
Salt/Acid	Low Salt/Hi Acid (6-10)	Balance	6-10	444119	80 (Fine)		
		Clean Cups	Comparing 5 cups		90 (Outstanding)		

COFFEE

Summary of the key factors: honey processed coffee beans combined with a solar dryer showed good results where it took less time to dry, required less effort by farmers, and can be sold at a higher price.

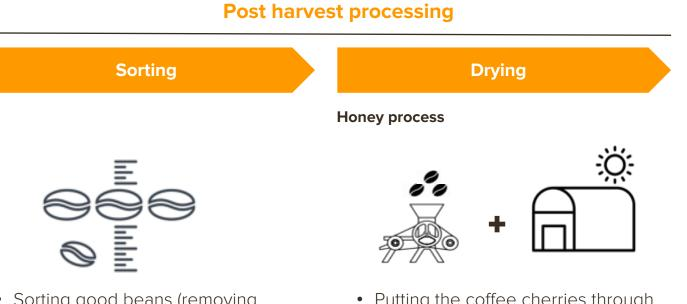
		Time to dry	Effort	Moisture content	Price	
Natural Process	Solar Dryer (Treatment Group)	$\checkmark\checkmark$	$\sqrt{\sqrt{\sqrt{\sqrt{\sqrt{\sqrt{\sqrt{\sqrt{\sqrt{\sqrt{\sqrt{\sqrt{\sqrt{\sqrt{\sqrt{\sqrt{\sqrt{\sqrt{$	$\checkmark\checkmark$	$\checkmark\checkmark$	9
	Floor Drying (Control Group)	$\checkmark\checkmark$	\checkmark	$\checkmark\checkmark$	$\sqrt{}$	7
Honey Process	Solar Dryer		~~~			12

 \checkmark = Poor $\checkmark\checkmark$ = Moderate $\checkmark\checkmark\checkmark$ = Good



COFFEE

Based on the experiment results, we recommend farmers to first sort their coffee to remove defective cherries, and diversify their coffee post-harvest process to include the honey process combined with the solar dryer method in order to reach higher-end market segments with a higher selling price.



- Sorting good beans (removing defected ones) using a water floating process early on will reduce the risk of beans being bought at a lower price.
- Putting the coffee cherries through a pulper and drying them in the solar dryer will result in higher quality beans.

Roasting, cupping and tasting of honey-processed beans by premium buyer.





NEXT STEPS

Upon completion of the experiment, we conducted a **dissemination event to share our findings and lessons learned from the experiment with farmers, buyers and local government officials.** There was a high level of interest among the attendees to adopt the solar dryer. Farmers and the head of a farmers' group shared their experiences of being unable to dry cacao and coffee beans during the rainy season, which led to bean spoilage and negatively impacted their income. From the farmers' perspective, the solar dryer would effectively address their drying challenges, especially during the rainy season.

Moving forward, Kopernik will:

- Conduct discussions with other local government officials, village authorities and farmer groups to introduce the technology and improved post-harvest processing and the potential benefits for farmers. and to determine whether the village fund mechanism (Dana Desa) can be utilised to provide solar drying technology for coffee and cacao farmers in the area.
- Seek funding to provide continued support to farmers in Tabanan in the post-harvest process for coffee and cacao and to connect them to markets, especially to premium buyers.



Dissemination event in Desa Sanda, Pupuan, Tabanan, Bali




ACKNOWLEDGEMENTS

This report was written by Nanda Riska, Associate Director of Solutions Lab and Mohamad Dwi Ergianto, Analyst at Solutions Lab, Kopernik.

We are deeply grateful for the support of Gede Robi Supriyanto for sharing his insights and expertise throughout the experiment, providing the experiment location, and making linkages to farmers and government officials. A huge thank you to Edi of Seniman coffee, Pak Peni of Rikolto, Pak Gusti from Kopi Banyuatis, Rolf and Olivia of Ubud Raw Chocolate for spending so much of their time and providing their in-depth knowledge and expertise as part of the experiment process. We thank Bli Wayan for his tireless work and commitment at all stages of the project.

Thank you to the Climate and Land Use Alliance for making this project possible through their partnership and funding support.



REFERENCES

Badan Pusat Statistik. (2019). Statistik Kakao Indonesia 2019. Accessed at <u>http://ditjenbun.pertanian.go.id/?publikasi=buku-publikasi-statistik-2018-2020</u>

Badan Pusat Statistik. (2019). Statistik Kopi Indonesia 2019. Accessed at <u>http://ditjenbun.pertanian.go.id/?publikasi=buku-publikasi-statistik-2018-</u> 2020

Badan Pusat Statistik. (2020). Bali Province in Figures 2019. Accessed at https://bali.bps.go.id/publication/2020/04/27/c2d74be21e44651b07e2658e/provinsi-bali-dalam-angka-2020.html

Deus et,al. (2018). Influence of drying methods on cocoa (Theobroma cacao L.): antioxidant activity and presence of ochratoxin A. Journal of Food Science and Technology 38 (1). Accessed at http://www.scielo.br/scielo.php?script=sci_arttext&pid=S0101-20612018000500278

Nirwana, N., Sabahannur. (2017). Kajian pengaruh berat biji kakao perkotak dan waktu pengadukan terhadap keberhasilan proses fermentasi . Jurnal Pendidikan MIPA. Accessed at http://jurnal.untan.ac.id/index.php/PMP/article/view/21172

